

SATSUMA CITY

SCHOOL SYSTEM SNAPSHOT: 2020 EDITION*
P.O. Box 939 | Satsuma, AL 36572 | (251) 380-8200

Superintendent Board Members Dr. Bart Reeves

Linda Robins, Stephanie S. Gatlin, Valenda Lankford, James Woosley

By the Numbers

	Schools ¹	2
¥ī	Students/ADM ²	1,465
×	Free & Reduced Lunch	
	Community Eligibility Program	. 21%
	Number of Route Buses ³ State-Funded Buses ⁴	
	Students Bused	
Å	Full-Time Employees Teachers Principals/	146 85
	Assistant Principals	5
	Counselors	3
	Librarians	2
	Other Certified Employees	4
	Support Personnel	47

¹ Schools with enrollment, including Alternative and Career Technical Education



\$917,490

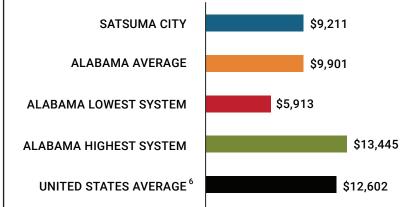
Cost of One Month's Operation ⁵



1.77

Number of Months Reserve Balance

Compare Your School System Total Per-Pupil Expenditures (PPE)



Satsuma City

Per Pupil Expenditures

Federal PPE Rank ______124
State PPE Rank _____115

Local PPE Rank 38



Per Pupil Expenditures among 137 systems

OVERALL SYSTEM RANK 105

² Average Daily Membership

 $^{^{\}rm 3}$ Data collected in FY16 and used for FY18 funding

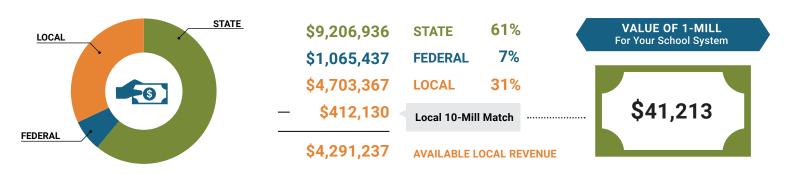
 $^{^{\}rm 4}$ Percent of school system bus fleet renewal eligible for state funding

 $^{^{\}rm 5}$ Calculation excludes Transportation Fleet Renewal and Public School Fund Capital Outlay

 $^{^{\}rm 6}$ 2017-2018 NEA Rankings of the States

School System Revenue

How was your school system funded?1

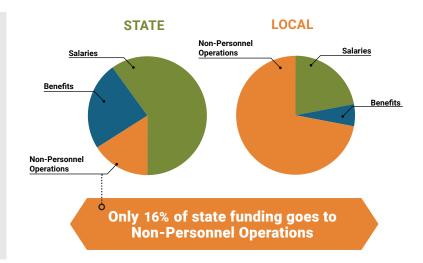


School System Spending

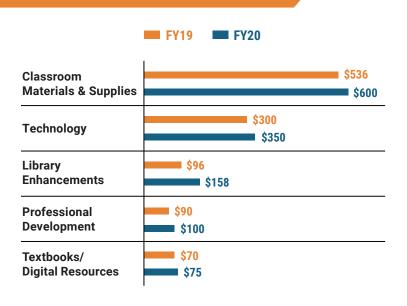
How did your school system spend state & local dollars?

	STATE SPENDING ^{2,3}	LOCAL SPENDING ²
Salaries	\$5,495,224	\$708,546
Benefits	\$2,209,551	\$196,843
Non-Personnel Operations	\$1,482,278	\$2,297,041
TOTAL	\$9,187,053	\$3,202,429

Revenues and expenditures may contain nominal variances



Instructional Support



Educational Advancement & Technology Fund



⁴These one-time supplemental funds may be used for repairs and deferred maintenance, classroom instructional supplies, insurance for facilities, transportation, technology and school safety measures.

System Debt

TOTAL DEBT⁵ **DEBT PER STUDENT** \$5,912,231 \$4,035

⁵The debt totals in system audit reports may differ due to audit adjustments



Sally Smith, J.D. **Executive Director**

Lissa Tucker, J.D. Director of Government Relations 43 South Jackson Street Montgomery, Alabama 36104

1-800-562-0601 | AlabamaSchoolBoards.org



² Does not include debt service or capital outlay

³ Includes 10-mill match